



CELEBRATING THE APPLE II

An Off-Line Reader For The Masses

by Brian Hammack

The On-Line Crunch

Once again you are in front of your Apple using the modem, reading the messages posted to your favorite news groups. Popular groups such as Usenet's comp.sys.apple2 or Fidonet's MST3k have about 65 and 120 messages respectively in them today, and you only have an hour of on-line time to read them, plus read and answer the e-mail waiting in your box.

How do you do two or three hours of work in one hour? The solution is an off-line reader (OLR). For Apple II users this is a relatively new option, one which has been open only if you owned a GS. Even then, the program allowed reading messages but not writing replies. There is now a new option. It sends messages, and works on all Apple II's! It's 2qwk! 2.01, the first full-featured Apple II off-line reader.

Development

In 1992, Tom Larson of the Tri-Cities, Washington, began writing an OLR under the MacOS platform. Two years and several improvements later, he abandoned MacOS and wrote the program in a more concise, stand-alone fashion and released it concurrent to the Windows 95's debut as 2qwk!—version 2.0.

The new OLR proved an instant mini-hit, but a few annoying bugs persisted. For instance, enabling mouse support on

a IIe causes 2.0 to crash on installation unless the mouse card is unplugged. Users wanted more features, too. Several asked for direct printer capture of messages. Larson responded with an upgrade which took care of such needs. 2qwk! version 2.01 was released on January 14 of this year.

Cyberspacing with 2qwk! 2.01

2qwk! is very simple. Many PC-based BBS's and other servers have hidden among the door programs a "maildoor," which will package all unread messages in the user's chosen news groups and make them available for download as a single compressed file called a QWK packet. (Hence the name 2qwk!)

When you have a QWK packet sent to your machine, it takes a few seconds to a few minutes depending on how fast the modem is and how many messages are in it. After the packet has arrived, go off-line and launch 2qwk!. Selecting "Archiver" lets you start the utility of your choice (such as Angel 0.81b, available separately) to unpack the QWK packet and return to 2qwk!.

Now, you may select "Messages" to view your news groups, scan messages by author and subject, and, finally, read individual messages. When you find a post that needs a reply, you can decide how much of the message to quote and type-in your words of wisdom. You can also haul in text

Off-line Reader for the Masses

from disk and pick just the right tagline (snappy words at the very end of many messages seen on-line nowadays). Naturally, 2qwk! allows complete freedom to change a message title along with the group to which it is to be posted and to originate new messages.

When you are done reading and replying, you exit the program and it creates a reply file, called a REP packet. The next time you connect, you simply upload the REP to the maildoor. The maildoor will decide what goes where and your messages will enter cyberspace pronto!

Are You Ready?!

To use 2qwk! you will need an enhanced Apple IIe, IIc, or IIGS, with at least 128k RAM and drive space to hold the QWK data. The program itself will fit on a 5.25" disk with plenty of room to spare. Of course, the server to which you connect must have a QWK-compatible maildoor. 2qwk! runs under ProDOS 2.x. It comes with QuickFix, a program to patch ProDOS, and other utility programs to handle MSDOS-legal names.

To summarize, here is a list of the features found in 2qwk! 2.01: picklists, signatures, importing and exporting of message text, various quoting methods, taglines, mouse

support, printer support (driver source code included), editor, text file viewer, assimilation of taglines from text files, automatic creation of index files if they were not sent in the QWK packet, launch list, and help at the touch of Open-Apple-"?".

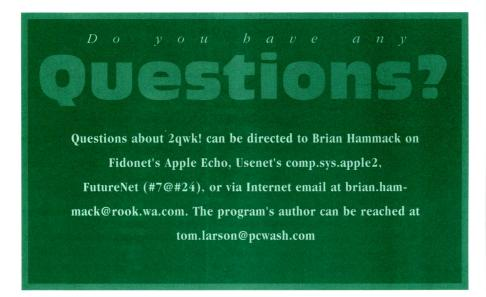
If some of the above sounds like cyber-Greek, don't worry. What matters is that the stuff you need for convenient, enjoyable off-line message handling is in there. This includes some fairly extensive documents which, if I do say so, are well worth reading!

FREE and Easy to Find

Incredibly, 2qwk! 2.01 is FREEware! Now that Dan Zimmerman's Caltech Apple II FTP site is up again, it should be available for downloading at apple2.caltech.edu. Just ftp://ftp.apple2.caltech.edu and use the indexes to locate the file named "b2qwk21.zip". (Be sure to get the file in "binary", not "ASCII" form.) By now, 2qwk! 2.01 should be found at other popular A2 FTP sites, as well.

Once downloaded, use Angel 0.81b or PMPunzip to unpack the file and you've got it. 2qwk! 2.01 is the compact, fast, feature-rich off-line reader you've been waiting for.

II infinitum!!!



II ALIVE

Spring 1996

A Scantron Quality Computers Publication

Our Address: Il Alive, PO Box 349, St. Clair Shores, MI 48080 USA. (If shipping by UPS or some other carrier requiring a street address, use 20200 Nine Mile Rd., St. Clair Shores, MI 48080 USA.) Also check our Voice Mail, Fax, and Electronic Mail addresses (below) for faster ways of getting in touch.

Our Phone Number: Subscription-related inquiries only can be handled by our Sales Department at 1-800-777-3642 or (810) 774-7200. This number is not for editorial or technical inquiries; we prefer to receive those by mail or fax.

Our Fax: We accept correspondence via fax. The fax number is 810-774-2698

Voice Mail: Letters to the Editor only may be left on our Voice Mail system. Dial 1-800-777-3642 (US and Canada; other countries dial +1-313-774-7200). When our phone droid answers, dial 839 on your Touch-Tone phone, or wait for an operator and ask to be transferred to extension 839. All voice mail messages become the property of II Alive.

Electronic Mail: We accept electronic correspondence via our BBS at +1-810-774-2652, or via one of the following online services: GEnie (QUALITY), America Online (QualityCom), CompuServe (73477,3364), or the Internet (sales@soc.com).

Disclaimer: Sorny, but due to the volume of mail we receive, we cannot promise replies to individual letters, faxes, or messages. All letters, faxes, and messages sent to II Alive become the property of II Alive and may be edited for publication or used for promotional purposes. We cannot return any letters or disks.

Publication Schedule: If Alive is published on a quarterly schedule, with issues appearing in Spring, Summer, Fall and Winter. Please allow until the 15th of the cover month for delivery (international subscribers allow slightly longer).

Subscription Information: U.S. subscriptions cost \$19.95 (for a four-issue, one-year subscription). In Canada and Mexico, the annual rate is US \$29.95. Outside North America, subscriptions are US \$39.95 (for surface delivery) and US \$49.95 (for airmail delivery). To subscribe, send check, money order, or credit card number (Visa, MasterCard, Discover, or American Express) to II Alive—Subscriptions at the address above. You may also subscribe by credit card by calling our Sales Department at the phone number above.

Damaged and Missing Issues: If you receive a damaged copy of If Alive, or do not receive a copy at all, contact Subscriber Services at the address above, or call our Sales Department at the phone number above.

Expiration Dates: Your subscription expiration date is printed on your mailing label. This date indicates the *last* issue you will receive. Renew at least a month before this date to ensure uninternuoted service.

Change of Address: Please mail a copy of your current mailing label, along with your new address, to Il Alive—Subscriber Services at the address above.

Writing for IIAlive: Send a self-addressed stamped envelope to II/Alive—Editorial Department at the address above for our detailed Writer's Guidelines.

II Alive (ISSN 1085-2050) is published quarterly by Scantron Quality Computers, 20200 Nine Mile Road, St. Clair Shores, MI 48080. POSTMASTER: Send address changes to II Alive, P.O. Box 349, St. Clair Shores, MI 48080. Second Class postage paid at St. Clair Shores, MI.

A Quickie Catalog-to-Text File Program

by Michael Hackett

hen a fellow user asked how to get a ProDOS eatalog into a text file, my reply was "Easy! Just OPEN the directory and READ the entries into a string array." Then he explained that the catalog-to-text routine was to be part of a large, memory-hungry utility. "If I load-in 200 entries from a big subdirectory, that's more than 16K down the drain!"

So, I scribbled down a subroutine that would OPEN a directory and a target text file and, then, READ from one and WRITE to the other. No string arrays were required. "That should do it," I said, handing over the sheet. The next day he was back: "Doesn't work."

After some digging I discovered a bug in BASIC.SYSTEM—two bugs to be exact! They do not affect the handling of normal text files, but the reading of directories is a special case because directories are mainly packed with code for use by ProDOS, not text files. When you READ a directory, BASIC.SYSTEM accesses directory information and generates text lines on the fly using special routines. It is in this special code that the bugs reside.

One bug relates to a BASIC.SYS-TEM variable named "CATFLAG".
READ resets CATFLAG (\$BE4F) to 1, which causes the next line read to be blank. (It would be easy to fix this problem by patching BASIC.SYS-TEM, but the location of the code moves from version to version.) You can get around this by executing two

INPUTs each time, and ignoring the first; but, I've provided an easier work-around below.

A bigger problem is that READ's Byte Count parameter (\$BED9, \$BEDA) is never updated after the first INPUT on a directory.
BASIC.SYSTEM sets it at 39, the length of a directory entry, and expects it stay put. However, as the same parm block is used for both READ and WRITE, any intervening output statement will change Byte Count to the number of characters to be written, usually 79. This fouls up the directory reader. It looks at the wrong number of bytes and gets out of sync with directory entries.

The easy fix, without patching BASIC.SYSTEM, is to add a few statements between the READ and INPUT statements for each line.

POKE 48719,0: POKE 48857,39: POKE 48858,0

The first POKE resets CATFLAG to 0, as it should be, and the second two reset Byte Count to the size of a directory entry. All POKEs are to BASIC.SYSTEM's global page (\$BEXX) and, so, do not change between versions.

The following short demo program lets the user enter a directory name and copy directory entries to a text file. The first text file is named DIR.1.TXT; the next will be DIR.2.TXT, etc.. The first entry in each text file is the name of the directory. Pressing RETURN without entering a directory name exits the program.

100 REM CATALOG-TO-TEXT BY MICHAEL HACKETT

110 GOTO 420

120 REM * SUB TO READ DIR ENTRIES & WRITE TO TEXT FILE *6

130 PRINT D\$;"OPEN";OUT\$:

140 PRINT D\$;"OPEN";DIR\$;",TDIR"

150 PRINT D\$;"READ";DIR\$:
INPUT A\$: INPUT A\$: INPUT
A\$: A\$ = DIR\$: GOTO 190

160 PRINT D\$;"READ";DIR\$

170 POKE 48719,0: POKE 48857,39: POKE 48858,0

180 INPUT A\$: IF A\$ = "" GOTO 210

190 PRINT D\$;"WRITE";OUT\$: PRINT A\$

200 GOTO 160

210 PRINT D\$;"CLOSE": RETURN

400 REM

410 REM * BEGIN DEMO MAIN LINE *

420 D\$ = CHR\$ (4):N = 0

430 HOME : INPUT "Directory: ";DIR\$

440 IF DIR\$ = "" THEN 470

450 N = N + 1:OUT\$ = "DIR." + STR\$ (N) + ".TXT"

460 GOSUB 130: GOTO 430

470 END

Build a PC-to-Apple Joystick Converter

by Jeff Hurlburt

Purchase a
new PC joystick
and easily
convert it
to work with
your
Apple II



o, your old joystick finally cratered and it's beginning to look like getting a good-for-Apple replacement could be nearly impossible. Meanwhile, computer stuff stores seem to be knee-deep in classy PC sticks from CH Products, Kraft, and other quality makers. It ain't right, but it's not the end of your hot-sticking dreams either!

For some time I've advised staying away from over-priced no-name Apple II models and getting an "easy-to-convert" name brand PC stick. Logical, but when a II user asked for specifics, it suddenly dawned upon me that I've never seen a modern, pure-PC stick converted for use on an Apple II! It seemed like a good idea to actually try building a PC-to-Apple2 converter.

My PC stick is a standard CH Products FlightStick. (So is my IIGS stick, and it still works just fine.) Initial resistance measurements produced a disconcerting revelation: the PC stick's X and Y pots top-out around 100K Ohms—50K less than a standard Apple II model! Fortunately, you can compensate for the difference by adding a bit of capacitance.

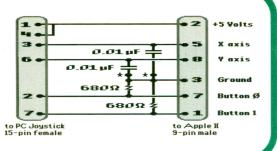
Converting a PC Joystick

A few PC models may use Pin 5 (instead of Pin 4) for the Button common lead. It's a bit of extra work, but you can make your converter more universal by connecting lines 1, 4, and 5 from the PC connector to Pin 2 of the Apple connector.

(X-axis) and .005 uF (Y-axis) worked well for the PC FlightStick when used with our Apple II. If you'd rather not experiment with C values, use 100K-200K mini-pots in series with the 0.01 caps. Adjust each pot for the spread you want.







C values are approximate. For standard 100K Ohm PC sticks, 0.01 uF pretty well guarantees you will be able to cover the full Apple II X and Y ranges (0-255 each). However, you may find that the stick tops-out too early on X and/or Y. For best control precision, what you want is for zero and max outputs to occur near the extremes of stick movement.

I experimented with capacitance values between 0.002 uF and 0.01 uF to get the best spread. Values of .01 uf

The program listed below is useful for testing and adjusting the converter. X output should go from 0 (Left) to 255 (Right). Y output should go from 0 (Up) to 255 (Down). Pressing a button should produce "B0" or "B1." (Pressing any key exits.)

- 10 REM STICK CHECK
- 20 B0 = 49249: B1 = 49250
- 30 PRINT "X= "; PDL (0); TAB(15);"Y= "; PDL (1); TAB(30);

- 40 IF PEEK (B0) > 127 THEN PRINT " B0";
- 50 IF PEEK (B1) > 127 THEN PRINT " B1";
- 60 PRINT
- 70 Z = PEEK (49152): IF Z < 128 THEN GOTO 30
- 80 Z = PEEK (49168)
- 90 END

As usual with such projects, most of the real work is collecting the parts and making everything fit. For the circuit board I used the sawed-off fingers from an old circuit card (lots of free connection points). Encased in hint-shrinkable tubing, it makes a fairly rugged unit. If you put yours in a small plastic box and use pots for range adjustments, the joystick can be switched between Action Stick (small/medium active range) and Graphics Stick (large active range).

However you construct your converter, the payoff is astonishingly good performance. Good enough, for sure, to stop putting off the replacement of a glitchy clunker that's been costing you victories in Elite and Tomahawk. After all, now you can go for "the hottest stick in the place"! ■

Here's How it Works

The common leads of the PC stick's X and Y pots and buttons are connected to +5V just as they would be for an Apple II stick. Similarly, the PC active leads are routed to corresponding Apple II pins. For the buttons this also means adding 680 Ohm resistors connected to ground because pressing an Apple button must raise the button lead from '0V' to 5V. The Capacitors from the X and Y pot active leads to Ground are needed to correct the R-C time constant for the PC stick's smaller X and Y resistance ranges. The (optional) addition of mini-pots in series with each capacitor, allows fine-turning the R-C time constant which, in turn, fine-tunes how much of the stick's X or Y swing actually produces a change. Bottom line: A PC joystick plugged into the converter looks, to an Apple II, exactly like a standard Apple II joystick.

.



Apple IIGS Q Drive

The Q Drive forever ends tedious disk swapping and slow-opening programs. All your programs can be stored on your Q Drive and you will be amazed at how much faster your programs open, and how much easier it is to run them.

The Q Drive features a fast, reliable Quantum mechanism using the latest technology, including auto-parking heads, a voice-coil actuator, and a track buffer. And since the Q Drive uses the industry standard SCSI interface, you get complete compatibility with your current computer system—and your next, whether it's an Apple II, Macintosh, or DOS.

The Q Drive's plain English manual covers more than installation and setup. It even tells you how to manage your mass storage effectively. And no hard drive is easier to set up and use—install a card, connect two cables, and turn on the power. The Q Drive automatically configures itself to match your computer, and the latest system software is already installed.

The Apple IIGS Q Drive
270MB\$329.95
270MB w/\$CSI card\$449.95

Q-RAM GS2

Add 4MB of memory of memory to your Apple IIGS. The Q-RAM GS@ is fully compatible



with all Apple IIGS hardware and software. You'll also get a 30 day money back guarantee and a 90 day warranty.\$149.95

System 6.0.1 Upgrade

This upgrade revolutionizes your hard drive. It allows you to add aliases to set up your desktop like a pushbutton menu selector and there's a magic system folder that knows just where to stash your fonts and DA's. Boot Pro DOS allows IBM files to be read into your Apple IIGS. Numerous features including: over 100 clip art images, 50+ clip sounds, over 50 icons, over 30 fonts and much more.

GS/OS System 6.0.1 Original Bonus Pack \$59.95
GS/OS System 6.0.1 with QC Bundle\$79.95
Manual only\$29.95
System 6.0.1 and addendum only\$19.95
System 6.0.1 Video

Six Pack

Six Pack, the first collection of System 6 Finder Extensions, lets you add new features to System 6. With Six Pack you can add dozens of functions to your function keys, find out visually how much of your computer's resources are being used at one time and preview the contents of graphics, text, and sound files without having to launch a separate application, plus much more. Six Pack V.1.1 (IIGS)\$29.95 Six Pack upgrade (disk & addendum)\$14.95

AppleWorks GS

AppleWorks GS delivers six of the most powerful and popular Apple IIGS software applications—word processor, spreadsheet, database, page layout, graphics and communications—in one easy-to-use program.



Upgrade from any word processor	\$99.95
New Install	199.95
10 Pack	999.95

TimeOut Report Writer

Consumer	\$48.95
Site License	\$97.95

TimeOut Graph

Consumer	074.97
Site License\$	105.95

TimeOut DeskTools IV

Consumer	.\$29.95
Site License	.\$85.95

TimeOut SuperFonts

Consumer	\$44.95
Site License	\$85.95

TimeOut Thesaurus

Consumer.		\$32.95
	3	
TimeOut	QuickSpell	\$9.95



TimeOut	SuperForms	\$9.95
TimeOut	UltraMacros	v.4.3

Consumer\$9.95

TimeOut MacroTools v 2.3

Consumer	\$9.95
TimeOut Power Paci	k \$9.95
TimeOut SideSpread	

Consumer	\$32.9	15
Site License	\$65.9	15

TimeOut Grammar

Consumer	\$	49.956
Site License	e	\$99.95

TimeOut ShrinkIt Plus

Consumer	\$29.95
Site License	\$59.95

Beagle Draw


The graphics program that can create objects any size, color, shape possible.

Consumer for the IIGS	\$64.95
Site License	\$299.95

Platinum Paint 2.0

Easily create paintings, signs and illustrations all in full color. Import clip art, scanned images, etc.

Consumer		\$59.95
Site License	e	\$239.95





Beagle Draw & Platinum Paint 2.0

Consumer	\$79.95
Site License	\$239.95

Alphabet Coloring Disk


Children learn the letters of the alphabet as they color bright, cheery images.

Apple IIGS\$19.95

Pointless

Increases the crispness of jagged edges usually found on fonts.

Apple IIGS\$39.95





Software Sale:



BeagleWrite

Excellent word processor that will is sure to drastically improve your writing.

Apple II\$14.95

BeagleWrite Picture Manager

Easily add graphics to your Beagle Write documents.

Apple II\$14.95



BottomLine

BottomLine is a full featured home accounting package that is incredibly simple to set up and use. BottomLine allows record keeping, reconciliations, budgeting, and check printing for both single and double entry accounting. Allows up to 800 transactions a month and an entire year can be stored on one diskette. Contains a search function, ability to customize reports, and set future financial goals.

Apple II	\$34.95
Unlimited Site License	\$174.95

Quality Print Shop Graphics

A collection of mini-pix pictures that works with the New PrintShop.

Consumer\$9.95

OC Public Domain Collection

Consumer......\$6.95

Report Writer 4 for AppleWorks 4.0\$19.95

AppleWorks

AppleWorks 4.0 One Touch Commands\$6.95 AppleWorks 5.0 Upgrade from 4.0\$29.95 AfterWork Screen Saver for 4.0\$9.95

Easy Drive

Apple II hard drive management system: includes launcher, file mngmt., image backup, and an index.

Easy Drive......\$9.95

Triple Dump

Allows you to get control of your printer! Load picture into triple dump, trim, rotate, reverse, magnify or enlarge it.

Consumer......\$9.95

GS Clip Sounds

Expand the library of digitized sounds for your Apple IIGS with this exclusive collection from Quality Computers. This humorous and useful set of sounds can be used to customize your IIGS system.



Repair Works

Repairs Word processors and database files!\$9.95

Program Writer Disk

Q Tips Video

A personal home tutor that teaches the basics of the Apple IIGS computer.\$4.95

Companion Plus\$9.95

Pointless and QC Font

Enhance all your documents with a variety of font styles and sizes that will have the clean, crisp look of TrueType font technology......\$49.95

O-Modem

Access bulleting boards and computer close to home, across the country, and around the world. The Q-



Modem is very easy to use, Hayes compatible and works with virtually any computer. *Apple IIe must be enhanced. It features auto-answer and auto-dial (tone or pulse) for performing phone tasks, and it has a programmable volume speaker for monitoring call progress. Operates asynchronously at 300, 600, 1200, and 2400 baud.

Q-Drive.....\$74.95

AppleWorks 5.0

We've put together two amazing bundles featuring AppleWorks—the best selling integrated software for the Apple II family of computers. Each bundle comes with AppleWorks 5.1 (or version 4.3 for 5.25" disk users) and a collection of TimeOut enhancements to make AppleWorks even more powerful........\$99.95

Apple II review video\$2.95
Checkworks AW 4.0\$9.95
GS Font Editor \$9.95
Ramup \$9.95

Point to Point

SuperPatch

Signature GS

Signature GS Signature GS is the program that allows you to create a computing environment that is uniquely your own. Choose from colorful desktop patterns t fun and entertaining sounds. Phantasm offers a solution to screen damage with a a variety of fun and attractive screen activities. Graffiti gives you a variety of colorful desktop patterns to choose from or allows you to create your own with the built-in desktop painter. Customize your IIGS with Sonics by assigning fun and entertaining sounds to specific functions. Imagine your IIGS actually "belching" out a floppy disk. Sonics is easy to use so you can add or change sounds on a whim. Many other options in program.

Signature GS v.1.01	\$29.95
Update (disks only)	\$12.95
Unlimited Site License	\$149.95

First Aid with Reddy

Consumer	\$6.95
Lab Pack	.\$29.95

Q-Ram IIe

Snap the Q-Ram IIe into your Apple, and you'll create a whole new computing experience. Programs load completely and a lot less disk swapping.

Single 1 MB	\$99.95
*Call for quantity discounts on O-Ram He	2



1-800-777-3642

20200 Nine Mile Rd. • St. Clair Shores, MI 48080 • http://www.sqc.com Fax 810-774-2698 • Email Sales; sales@sqc.com











by Jeff Hurlburt



Contacts GS ★ ★ ★ Shareware Solutions

\$10.00, for 1.25MB Apple IIGS Requires GSOS 5.0.2 or higher; System 6.0.1 and hard disk recommended

by Jeff Hurlburt

It's late afternoon on a Friday, you're engrossed in touching up a Platinum Paint graphic, and someone reminds you of the call you were supposed to make to Vitesse about Dungeon Master IIGS! With luck, once you save your work, exit to the Finder, start your word processor, and load the Vendors file, there will be time to find Vitesse's number and make the call. (Whew!) Then, you can restart the painter, reload your source windows, and continue working on your graphics project.

For sure, a little inefficiency can go a long way toward making the computer working environment much busier and more work than it should be. You SHOULD be able to click-start an electronic roll-a-dex, zip to the Vitesse card, and click-dial the number—all without leaving the painter. You should, and now you can, thanks to a nifty Bill Heineman utility called Contacts GS.

Contacts is a new desk accessory (NDA), which means installation is simply a matter of copying the program from the Software Solutions diskette to your SYSTEM/DESK.ACCS/folder and rebooting. Even better,

when you're running a desktop program like Appleworks GS, Teach, or Platinum Paint, you can get to your on-screen roll-a-dex without scrapping the current application. Just click the menu bar's Apple symbol and select Contacts GS.

As you may have guessed, Contacts is actually a dedicated spreadsheet. It presents boxes for name, address, and phone number plus two boxes for miscellaneous information such as type of business, names of contact persons, net addresses, etc. Under GSOS 5.x entries are limited to box size (e.g. 41 characters for street address, 3 characters for area code, etc.). Under System 6, each box can hold 79 characters which can be scrolled using the arrow keys (up, down, left, right, etc.)

When you first start the NDA it creates a database file named Contacts Data (inSYSTEM/DESK. ACCS/) with one entry, for Software Solutions. This is your first card. Clicking the New button produces a blank card which you can fill in, using TAB to hop between boxes. You can also Cut & Paste entries to/from on-screen Teach, etc. documents via the standard Open Apple X,C, and V hot keys.

Regarding Cut & Paste, users need to be warned that Contacts fails to disable apparent access to the menu bar of background applications. For example, a user might start Contacts after copying an address from a Teach document. The NDA allows clicking Edit on Teach's bar and selecting Paste

with the expectation that the copied item will appear on the current card. Of course, nothing happens and the user wonders what went wrong. (He/she should have pressed OA-V as mentioned on page 12 of the manual.) To avoid confusion, a future update should beep or, at least, ignore clicks on inactive menus.

By far the quickest way to generate a collection of Contacts cards is to substitute an existing Appleworks names-and-addresses ADB file. You could rearrange and export such a file as ContactsData, but an easier route is available via a new TimeOut utility, ContactsMover, included in the Contacts GS package.

Editing is a snap, too. Naturally, you have full point-and-click flexibility for selecting boxes and doing inserts.

Pressing the Clear key quickly blanks a box and a Delete button scraps unwanted cards.

The pay-off comes when you need that special address, phone number, or name. Clicking the horizontal slide bar lets you zip through your cards which are arranged in alphabetical order according to the entry in the upper left name box. For stacks of fifty or so cards, this is the way to go. For several hundred cards, your best bet is a search. You select category (box label) and enter the string to find. Contacts jumps to the first card with a match. An important limitation is that a search string must match beginning with the starting characters in a box.

	Conta	cts GS™ ≣		
/ ▼\	Entries:	10		_
Name	Vitesse, Inc.			
Address	P.O. Box 929			
City, State	La Puenta	CA	91747-0929	
Phone #	818 813-1270			1
Misc.	Apple II/IIgs software //Kevin			
re. Harmonie, Ultima/GS, Wolfenstein-3D,				
A <□ Z				
Apple Modem Dial (%evert)				
Field Misc 1 (Search New (Delete)				

As the name implies, Contacts GS is about contacting people via telephone. The program assumes that, once the number is on-screen, you will want to place a call without the bother of punching buttons. Clicking Modem lets an external Hayes-compatible modem do the dialing and signals you when to pick up the receiver.

Modem worked fine with my Zoom 14.4V, but got nowhere with a venerable Patriot 2400e. Evidently, some Hayes-compatible modems are more compatible than others. (If Modem fails due to unit incompatibility, the program may appear to hang. Turn OFF the modem in order to continue.) Also, according to the manual, clicking Modem will definitely bomb your system when Spectrum 2.0 is the current application.

Fortunately, Contacts supplies a non-modem dialing alternative. Simply hold the receiver next to an external speaker plugged into the Sound jack and click Dial. The tones (or, if necessary, pulses) will get the job done so long as the mouthpiece is within an inch or so of the speaker.

At just 17K of memory use, Contacts is remarkably efficient. Trade-offs include access to just one database, absence of a Printout option, and, since you can not change the box labels, you're pretty well locked into name-address-phone content. Still, for low-hassle, user friendly people contacting, Contacts GS ranks among the best investments you can make in your computer working environment.

Quick Click Morph ★ ★ ★ ★

Byte Works, Inc.

\$60.00; for 1.25MB IIgs Requires System 6.0.1 and 3.5" drive; 4MB RAM and hard disk recommended

by Colin Williamson

Most of us have seen morphing at one time or another. Introduced to the mass media in the movie Terminator 2, it's an impressive computer-generated effect used to change one image into another which may be totally different. Now, via Quick Click Morph, GS users everywhere can do morphs of their very own.



The process of morphing is simplified with Morph's streamlined interface. The user loads in keyframes, the starting and ending images, then places control points, which are cross hairs that control how the morph will perform. In a simple morph of a scan of myself into a scan of Gus, the family cat, I placed a point over each of my eyes, and then shifted them on Gus to correspond with his eyes. I repeated the process with my nose, mouth, and eyebrows. All that was left to do was let the computer calculate the morph, and sit back and wait for some interesting results.

And wait I did. I generated a full screen, thirty frame morph, which took approximately ten hours to create. Needless to say, it's best to start calculating your morph before going to school, work, or going to bed. Even with a TransWarp GS, morph times are painfully slow, so set aside some time for your GS to do the dirty work. Those who like near-instantaneous results should stick with smaller morphs with less animation frames.

Finally, frame 30 of 30 was finished, I saved the animation, and played it back using the handy animation player that ships with Morph. The results of my labor was a smooth, professional-looking morph of myself into my feline companion.

I called on the family, who were amazed to see Colin sprouting cat ears and whiskers. Soon, everybody was dying to get a morph done of themselves. My computer had become the family's morph machine! (When, I wondered, would there be chance to write the review?)

The amount of enjoyment you'll get out of Morph is determined by the hardware you have. If you own a hand scanner or video digitizer, morphable material is everywhere. Armed with an AST-VisionPlus Enhanced video digitizer and JVC camcorder, I could (and did!) grab pictures to morph at any given moment.

Of course, any image you can load can be morphed, but friends and family are the most fun. For those who don't own scanners, Byte Works offers to scan your pictures and ship them back on diskette. Some copier shops supply a similar service. They can turn your images into Morph-recognizable TIFF files.

Morph isn't perfect. The speed should be better. There is currently no support for the Second Sight video board, and the option to import TIFF pictures remains somewhat limited. If palette-swapping is involved, morphing color images can get pretty murky, too.

Is "Morph" for you? If you're looking for a way to spice up a newsletter or video presentation, definitely. Even if it's only for fun, you owe it to yourself to pick up the program. Quick Click Morph is one of those rare just plain neat applications that pushes the envelope of GS graphics.

Convert3200

By Brutal Deluxe

\$15 (\$20 with source code), for 2MB Apple IIGS. Requires: System 6.0.1; 4MB RAM, hard disk, and accelerator recommended; not compatible with Second Sight. Available from Shareware Solutions

by Colin Williamson

"THE FASTEST GIF CONVERTER AROUND!" screamed Joe Kohn's posts on the Internet. GS users were abuzz about Convert3200, the newest creation from the legendary French programmers at Brutal Deluxe.

I scoffed. SuperConvert was good enough for me, and when I wanted exceptional picture quality I'd just have one of my Amiga buddies convert the file. Besides, the GS is notoriously lethargic when it comes to converting GIFs and the like. There was no chance that a program costing a minuscule \$15 could ever eclipse the graphics conversion process I used.



Boy, was I wrong! After installing Convert3200 I fired up the program and loaded a large-format 217K GIF file. In a couple of seconds, the program had remapped colors to grayscale and displayed an area of the pic on the 320X200 GS screen. Moving the mouse, it was easy to scroll the pic updown and left-right to select the part I wanted. It took a few more clicks to set the format, 3200 Color, and start the conversion. This took around 45 seconds and resulted in a gorgeous display. Next, I switched to 16 Color format and, in under a second, was rewarded with an image which retained most of the clarity and beauty of the 3200 color version!

At this point I was totally blown away. What Convert3200 had done in under two minutes had taken me twenty or more with my old process. Other pictures were loaded, with equally attractive, blazing fast results. Need more speed with less bother? Just set things up the way you like and click the Convert All option. Zappo! Convert3200 processes all the pics in the folder you select! Convinced that this one's a winner, I began to play with the program's other gadgets—like options for editing color palettes and rescaling the graphic images to different resolutions.

The interface itself is very smooth, though it does deviate a bit from standard desktop guidelines. No problem.

Thanks to explicit menu screens, you'll soon be clicking around like a pro, and if there are any questions, you can always consult the on-line documentation. Amounting to about 25 pages of printout, Convert3200's documents are clear, concise, and offer a healthy dose of Brutal Deluxe humor.

GIF performance is a good benchmark, and for those who regularly download piles of GIF graphics, it's reason enough to invest in the Brutal Deluxe package. However, Convert 3200 can both load and save in a variety of popular formats: PCX, TIFF (MacPackBits), raw PC binary, and BMP plus standard GS screen, Apple Preferred, 3200, and PrintShop. Loadonly formats include GIF, LBM/IFF and GS DYA, French formats, Computer Eyes, and Paintworks Gold (320mode).

As the documentation explains, Convert3200's chief mission is to take graphics produced for other platforms in various formats and make them available to the GS user for processing via GS graphics utilities. It cannot display an entire 640x480 or other large-format pic at full resolution. For that you will need additional hardware. It can show (and Save) a full-resolution 320x200 portion, or a reduced-resolution full-screen conversion. The largest format Convert3200 can handle is 1280x800, big enough for all but a few truly mammoth pics in my collection.

For new users, the Load Cancelled, Too Many Colors error message is sure to come as a disconcerting surprise. (What?! I thought this program supported 3200 Color format!) As the documents explain, Convert3200 currently supports up to 16 16-color palettes (for 256 colors), not the maximum 200 palettes allowed by the format. Fortunately, the vast majority of pics users encounter, including many digitized images, employ fewer than two hundred fifty-six colors.

I was not surprised to discover that Convert3200 needs lots of memory. A user who wishes to process 320x200 GIFs will need to have at least 800K free RAM after starting System 6.0.1. For popular 640x480 images, this goes to 1.2MB, and for 1280x800 you'll want an extra 2.3MB! The lesson: it's a 4MB

world. (Well, at least until the next Convert3200 update!)

No question, this is an impressive piece of work by some of personal computing's most talented GS programmers. I have a pretty decent graphics collection and the Brutal Deluxe product took just about everything I could throw at it. If you're ready to push the envelope of GS graphics performance, get your hands on Convert3200. For \$15, you just can't miss this offer!


Lordlings of Yore v2.0 ★ ★ ★ Softlore

\$18, for 48K Apple II's. Available from Hudson's Hobby Games. Requires: 5.25" drive; printer and accelerator recommended

by Jeff Hurlburt

Ah, yes! In days of yore, just as great lords battled with steel and magic to expand their domains, so did programmers battle with mini-RAM and hires to expand ours. Often, their efforts came to nought, but a few valiant souls succeeded in producing nifty Apple II strategy games!

In Lordlings of Yore, you and up to three friends compete for the crown of a 14x14 Realm. (If fewer than four humans are available, fear not! Powerhungry Computer Players stand ready to take the unclaimed roles.) Each



lordling begins in his/her own Shire, a 7x7 quadrant of the Realm, complete with a castle, peasants, villages, treasury, and loyal Necromancer.

As you would expect, the land is amply sprinkled with forests, swamps, and mountains. Since these act as bar-

riers to movement of armies or influence combat odds, you can control much about game play by selecting More Mountains, More Forests, etc. during initial setup. In case you are introducing newbies to Lordlings, another option permits handicapping by letting inexperienced players start with more troops and a larger treasury.

Ultimately, your goal is to be rid of those petulant knaves who would thwart your ambitions, but this takes time and preparation. At the start, your immediate objectives are to build armed units, scout nearby shires, seize easily plucked villages, and otherwise increase both your revenues and Esteem rating. (High Esteem insures peasant loyalty and reduces the chance of unpleasant surprises.) Later, you will be ready to take on enemy forces, and even knock out a competitor's castle whereupon his/her treasury, knights, and men at arms become yours!

To help you keep track of your own units, as well as any enemy forces sighted, the program will display and print out a current realm map. You can also obtain a roster which lists the composition and location of your units. These are valuable aids, and since units move slowly, pencil updating lets a printout serve for several turns. Users with no printer can copy the map and roster forms included in the game package and use these to record displayed information.

Spying, bribery, secret messages— Lordlings offers several options beyond the computer-resolved combats to spice up play. Of these, the Necromancer is the most interesting. Aside from free-bee spells for personal movement and fog creation, your magic user can employ powerful enchantments to transport armies, bog down enemy forces in storms, and blast enemy units or mountains to dust. My own favorite is Dragon. It pops a ravening fire-breather into existence in the middle of an enemy shire. It's potent stuff; so it's just as well that each player's Necromancer is limited to one spell per turn and that major magic incurs a dent in the treasury.

A typical Lordlings contest can easily run 50-70 turns. At five minutes or so for each player to move, the games are never brief. Computer players, too, can be tough adversaries, and by turn 30, even they may use a minute or more to consider moves on a 1MHz machine. The more units on the map and greater the number of possible combats, the longer the delay—up to several minutes. If you plan on tackling three computer players, use an accelerator on your Apple II.

Softlore's version 2.0 remains a tad short of user friendly. Messages may be hard to read at max accelerator settings. You should be able to use arrow keys for movement on a IIGS, and the full realm map should be available during spell casting. Still, the classy hires text and attractive new map symbols are solid improvements. The Save function works well, too—speedy, with plenty of space for several games.

Complete with forms and illustrated 30-page manual, Lordlings of Yore comes on protected diskette in a colorful (serial numbered!) box. Unlike many good strategy releases, this one supplies an enjoyable challenge without demanding that beginners endure several drubbings to learn the ropes. And, since each new game employs a different, randomly-generated, map, the challenge remains for many replays. Newbie or veteran, Softlore's classic is a genuine wargaming feast!

Exclusive to II Alive subscribers: Purchase Lordlings of Yore for only \$10.00 (includes shipping and handling). Offer expires July 15, 1996.

Golden Orchard CD-ROM ★ ★ ★ ★

Jim Maricondo

\$67 in U.S. (add \$1-Canada/ \$3-other), for 1.25MB Apple IIgs Requires: System 6.0.1 and CD-ROM drive; 4MB RAM and hard disk recommended

by Jeff Hurlburt

When I reviewed Sequential System's DiscQuest it was easy to appreciate the value of CD-ROM to users who wished to access encyclopedias, histories, and

other CD data discs via their Apple IIs. On the other hand, CD-ROM drive prices were high and, most important, there was virtually zero Apple II stuff on CD! So, back went the demo hardware. Like many users, I was suitably impressed by Apple II CD-ROM's potential, but underwhelmed by the reality of it all.

That was before Golden Orchard. The big decision came after reading one of Jim Maricondo's moderately unbelievable ads and requesting a review sample. A call to Tony Diaz at *Alltech* revealed that a 2x SCSI CD-ROM drive, cable, and RamFast D interface system could now be bought for well below \$300—quite an improvement over the \$600+ price from a year before. I decided, the future is now. (Besides, there was a review commitment at stake!)

The CD-ROM system came together much as before, except that this time RAMFAST.SYSTEM would not save the setup! Evidently, a new "feature" has crept into RF's 3.01f ROM. RamFAST insists upon saving the setup to a hard disk or other writable media which it controls. In my IIGS, the hard disk is a separate IDE disk-on-a-card system. RamFAST only controls the CD-ROM drive. That's it.

A call to *Sequential Systems* (the current factory rep) produced two bits of information: 1) Sequential was aware of the problem; and 2) Sequential's tech person believes "there is some kind of work-around." Well, several weeks have passed and the work-around has yet to materialize.

So much for bad news. Fortunately, not being able to save RF's setup is a fairly minor inconvenience. Just set the options after each power-up, and admittedly, the buglet affects a relatively small number of users. Dauntless, I slid the CD into place. It was time to pluck a few goodies from the Golden Orchard!

Everyone knows that CDs have lots of space. Even so, it is difficult to imagine what 640MB means in terms of the shear number of Apple II resources! Here, listed by partition, is just a sampling of what to look forward to on Golden Orchard.

























I. GO.ProDOS

System 6.0.1, utilities, launchers, clip art, IIe/IIc games, BASIC programs, DOS 3.3 disks. This is the only ProDOS partition and the only one a IIe user might access. On a IIGS, System 6.0.1 can be booted from the CD! (19.5MB)

II. GO-Main

Classic AppleWorks, and AppleWorks GS databases, forms, labels, gradebook, grammar checker; HyperCard, stacks for HyperCard and HyperStudio, (69.3MB)

III. GO-Misc16bit

More than 100 files covering game deprotects, walkthroughs, and cheats (e.g. for Questron II/gs, ShadowGate, DreamZone); hundreds of bitmap and Truetype fonts, many NDAs, CDAs, system init files, Finder extensions, icons; numerous miscellaneous text files (e.g. Apple II history, 682K on Dr. WHO!), (77.2MB)

IV. GO-Programming

GS16Forth, Little Small Talk, HyperC, and other languages; many Assembly, C, and Pascal source code files plus libraries and macros; GNO utilities, AppleFest animation disks (121.8MB)

V. GO-Disks:

Image files of over 150 Apple II 3.5" disks including games (Blue Helmet, Space Harrier), music collections, GS/OS Systems 1.1 through 6.0.1, IIGS Dealer Demo disks, IIGS Diagnostics. An application program is included so that all the disk images can be easily accessed (143.3MB).

VI. GO-Applications

Music programs including Poly Sons, Noise Tracker, Super Synth, Sound Smith; telecom encoders, decoders, packers, etc. (GSCII, Blu, Angel, PMP Unzip, GS ShrinkIt, DeArc) plus Snow Term, Warp6 BBS, Metal; MahJongg, Defender of the World, Stellar7/gs, and numerous other games; viewers for animations, GIF, JPEG, 3200 Color (80.3MB).

VII. GO-G.S.

Many sound and music files (rSounds, Diversi-Tune, Instant Music, SynthLab, mod, midi); many animation and picture files in various formats (127.7MB)

You can expect more of more kinds of software than ever before released on a CD for any computer!

While Golden Orchard is very good about supplying documentation for ondisc applications, it falls short when it comes to any kind of index to help users discover what does what and where it can be found on GO's considerable seven-partition, 639.1MB land-scape. For instance, when you want to unwrap a BINSCII file, it helps to know that GSCII will do the job and where to find it.

As explained in an info sheet included with the disc, your SCSI interface may not, initially, mount all seven GO partitions. For example, with RamFAST, only two partitions appear just after power-up. The simplest fix is to go to your interface utility (e.g. RAMFAST. SYSTEM) and make sure all partitions are activated. From this point you will

have access to all of Golden Orchard, even after re-boots.

The quest continues. Thus far I've plucked a bushel of golden Apples from the Orchard with no end in sight. You, too, are sure to discover treasures and surprises galore. If you're a new IIGS user, GO is the quickest, most entertaining way of getting up to speed. If a veteran, you simply will not believe "all the stuff" you've missed. There's no better value in personal computing than Jim Maricondo's Golden Orchard!

Jim Maricondo and other Apple II aces at Digisoft Innovations have opened a net FTP site to collect software for the next Golden Orchard! If you have some game, utility, system patch, NDA, CDA, Stack, music, artwork, or text which you would like to see immortalized in GO-2, send your files to ftp.hypermall. (no space here) com/incoming/digisoft.

If you order Golden Orchard before July 15, 1996 and write "II Alive Special" on your check, the base price is only \$57 (including shipping)! Make checks payable to Jim Maricondo. You can get additional information on Golden Orchard and other products at the DigiSoft Innovations web site: http://hypermall.com/cgibin/ssis/digi (no space here)soft/digisoft/

vendor info.

BYTE WORKS, INC.

attention: Patty Westerfield 8000 Wagon Mound Drive NW, Albuquerque, NM 87120 (505-898-8183)

SHAREWARE SOLUTIONS II

attention: Joe Kohn 166 Alpine St San Rafael, CA 94901-1008 (net: joko@crl.com)

HUDSON'S HOBBY GAMES

attention: John Hudson P.O. Box 121503 Arlington, TX 76012-1503 (817-461-0126)

JIM MARICONDO

attention: Jim Maricondo P.O. Box 11005 Stanford, CA 94309-1005 (net: digisoft@hypermall.com)

Fitting Big Surprises into Small Packages

by D.C. Marriot

With a little belp, even a 128K Apple II

can bandle
the big files
available
online



bought one of the original Apple IIc's over ten years ago. The Apple IIc came with 128 kilobytes of random access memory, and that quickly became the standard for the Apple II line. Almost every Apple II program on the market can be run with 128K memory. Even when memory expansion became easily available and inexpensive, 128K remained the standard for the Apple II. Consequently, like many others, I never felt the need to expand the memory of my computer, especially since I use this method.

However, when I began visiting other computer systems with my modem, I discovered that there are a lot of interesting files out there that are too large for the standard desktop of an Apple II. That's hardly surprising, since there are

so many computers out there with megabytes of memory. However, I also discovered that there are a number of freeware and shareware programs, that make it possible for an Apple II with as little as 128K to access large files.

Words, Words, Words

Most of the interesting files online are composed of text and graphics. Many are available simply as text files. Commercial services often will offer a "text only" version of any major file. If you simply want to read a long text file, there are a number of ways to do that. Andy Nichols' program Shrinkit includes a command "Type files". If you use this command with a text file, or an Appleworks Word Processor file, and it will display the file on the

screen. Because the program only displays a portion of the file at a time, Shrinkit can handle a file larger than the memory of the computer. All you need to do is scroll through the file using the arrow keys.

A terrific program for handling text and AppleWorks Word Processor files is Dogpaw by Karl Brunner. This versatile program has been around for a while, and can be found on many shareware disks. Dogpaw can not only display text on screen, it can also print files, if you have a compatible printer. If you own an Apple IIc or IIgs, you might be interested in Prodesk Plus, a \$25 shareware program by Helge Malmgren. Prodesk Plus is a program selector that comes with Dogpaw as part of a package of utilities. The most recent version is available through most online service, as well as shareware distributors. ProDesk Plus also contains a number of disk utilities, and can display Hi-res and Double Hi-res graphics, as well as text.

If you want to do more with a file than just read it or print it, you need a program that can cut long text files down to size. There are a few programs that will perform this function. I recommend File Chopper by Tom Hoover, a handy freeware utility that will chop long text file into 25K segments, a size that can be handled comfortably, even on the 38K desktop allowed by Appleworks 2.0. Portions of those text files can then be incorporated in your own word processor or desktop publishing documents.

Getting the Picture

Of course, there's more than just text online, there are also graphics. While

Spring 1996

Solving the Memory Problem

many graphics are unavailable to Apple II users, graphics that are in the Graphics Interchange Format (GIFs) can be converted into standard Apple formats, thanks to an amazing freeware program called [GIF by Jason Harper. [GIF takes any GIF, no matter how large, and turns it into Hi-res and Double Hi-res graphics. Although the picture produced in the Apple format is naturally cruder than the original, the results can be impressive, especially when converting black and white pictures. Generally, it is best to set the preferences to "Black and White Double Hi-res" for the best results, but don't be afraid to try the conversion into different formats. Experimentation can lead to new and interesting solutions. With some very large pictures, I've found that converting to Hi-res color can give a better result that converting to Double Hi-res, curious as that sounds.

Storage Space

In order to take advantage of these programs, you have plenty of disk space. The 140K available on a standard 5.25" disk is often insufficient. You must have a hard drive or a 3.5" drive. As I mentioned at the start of this article, I own one of the original Apple IIc's, which lacked the necessary ROM chips for a hard drive or even a 3.5" drive. I was very pleased to discover "Unidisk for IIc" by Douglas Mitton, a freeware driver program that allows an original IIc to access a Unidisk drive. It is a RAM based driver that emulates the Unidisk drive at Slot 4, Drive 2. Unidisk drives are fairly cheap at second hand computer stores. Recently, A+ Technologies in San Diego has advertised them for as little as \$79. So for a very modest price, even owners of older models can have enough disk space to download large files onto a Unidisk drive.

The Unidisk driver works very nicely with Prodesk Plus. A disk with Prodesk Plus, the Unidisk driver and File Chopper together have become one of my favorite tools for handling files that I've downloaded from other computers. Prodesk Plus allows you to run a telecommunications program from one of your 5.25" drives, and use the 3.5" Unidisk drive to capture files. If you own an older Apple IIc, then a Unidisk drive and Mittons Unidisk driver will open up a whole new world of large files (especially files with images).

So you see, with the right software, and a little patience, you can enjoy many of the large files available online. Downloading huge files can be very simple—even with as little as 128K memory. You don't need to expand the amount of memory in your Apple II, just expand your horizons.

Danger! Danger!

by Jeff Hurlburt

Copy II Plus Eats Resources

Well, kind of. Mainly, the problem is what Copy II Plus does NOT do. If you use the vintage utility to copy a IIGS file which includes resources, everything may seem to go well enough, but the resources will not be included in the copy!

Questron II Slimes Peerless Reviewer's Hard Disk

Too true. Our own Colin Williamson recently obtained Questron II/gs from a friend (who shall remain nameless, however, it's worth noting that the friend believed the Q2/gs to be the safe-for-hard disk version). Regrettable, it was the not-too-safe version, also known as "Disk Rotter/gs." When Colin had finished creating a character,

DR/gs proceeded to seek out the drive in Slot 7 and perform a direct-to-track write. Needless to say, DR's slime job rotted quite a lot of useful directory information.

HFS.FST Nailed

Maybe you've noticed that some files in those super-sized HFS partitions on your hard disk are beginning to turn up in bad places, like on top of other files. The bug, tracked down (and fixed!) by Dave Lyons, is in System 6.0.1's HFS file system translator. A faulty multiply algorithm sometimes results in misallocation of blocks which can lead to file-trashing over-writes. Jawaid Bazyar has been alerting II users to the perils of the evil HFS.FST and distributed the new, good HFS.FST

to popular FTP sites for downloading. The patched version will show up as "v01.02." Get yours today.

Fungus Among-Us

Indeed it is, or more precisely (and worse) it could be on your diskettes munching precious archives like M&M's! As you may recall, a number of the classier 5.25" diskette brands employ a lubricant on their jacket liners. While the lube worked to reduce drag and noise, it also, evidently, served as a growth medium for a particularly nasty plastic and/or oxide-eating fungus! You can check your oldies collection by selecting diskettes and rotating the disk in the jacket. Immediately backup any diskettes with splotchy discolorations.

IIGS Error Codes: Listed at Last!

by Jeff Hurlburt

Getting an error message on your Apple II is bad enough; but, getting one you don't understand is downright unfair! Yet, the IIGS is positively brimming with tool sets and other systems which can stop program execution cold and display a message like "FATAL SYSTEM ERROR \$0911" (Beeeeeeeeeee).

Apple documentation does supply descriptive names for IIGS error codes. Unfortunately, this information is sprinkled among the pages of six or seven weighty manuals! It's no wonder so many users settle for posting error code questions on a BBS or, even worse, just guessing.

Someone ought to list everything in one place, right? Well, as long as the IIGS is an expanding system with major developers devising new tools and other system add-ons, getting every error code into a single list will remain an elusive ideal. Still, II Alive has come very close. That's why it's called THE Error list!

THE Error List

Codes are listed in numerical order. Except for a few system failure codes, the system or sub-system reporting the error, such as GS/OS, is shown along with the error description.

Generally, identical GS/OS, ProDOS 16 (P16), ProDOS 8, and SmartPort codes have the same or nearly the same meaning. For these, only a GS/OS entry is shown in order to save space. When there is a significant difference, a separate entry is included.

The name and number of each tool set which reports errors is identified in the listing by labeling the first error in each tool set group. Most tool set error descriptions consist of the error name, like "divByZeroErr", as published in the toolbox references. This is usually the only explanation supplied in the references. However, you can get helpful clues to the reason for a tool error by checking the descriptions of the routines which can report it. The first two digits of the error code identify the tool set. The last two identify the in-set error number.

0000 No error

0001 GS/OS: bad system call

0001 Tool Locator: dispatcher does not find toolset

0001 P16: System Failure- unclaimed interrupt

0001 P8: Invalid MLI function number

0002 Tool Locator: routine not found

0004 GS/OS: bad parameter count

0004 System Failure- division by zero

0006 SmartPort: bus error in IWM chip

0007 GS/OS is busy

000A P16: System Failure- unusable Volume Control Block

000B P16: System Failure- unusable File Control Block

000C P16: System Failure- Block Zero allocated illegally

000D P16: System Failure- interrupt occurred while I/O shadowing off

0010 GS/OS: device not found

0010 Tool Locator: specified Version not found

0011 GS/OS: bad device number

0011 P16: System Failure- wrong OS version

0015 System Failure- Segment Loader error

0017-0024 System Failure- Can't load a package

0020 GS/OS: invalid driver request

0021 GS/OS: invalid driver control or status code

0022 GS/OS: bad call parameter

0023 GS/OS: character device not open

0024 GS/OS: character device already open

0025 GS/OS: interrupt table full

0025 System Failure- Out of Memory

0026 GS/OS: resources not available

0026 System Failure- Segment Loader error

0027 GS/OS: I/O error

0027 System Failure- File map destroyed

0028 GS/OS: no device connected

0028 System Failure- Stack overflow

0029 GS/OS: driver is busy

002B GS/OS: disk write protected

002C GS/OS: invalid byte count

002D GS/OS: invalid block address

002E GS/OS: disk switched

002F GS/OS: device offline or no disk in drive

0030 System Failure Alert- Please Insert Disk

0040 GS/OS: bad pathname syntax

0042 GS/OS: max number of files already open

0043 GS/OS: bad file reference number

0044 GS/OS: directory not found

0045 GS/OS: volume not found

0046 GS/OS: file not found

0047 GS/OS: duplicate filename/pathname

0048 GS/OS: volume full

0049 GS/OS: volume directory full

004A GS/OS: incompatible file for-

004B GS/OS: unsupported storage type

004C GS/OS: end of file encountered 004D GS/OS: position out of range

004E GS/OS: access not allowed

IIGS Error Codes

004F GS/OS: buffer too small
0050 GS/OS: file is already open
0051 GS/OS: directory damaged
0052 GS/OS: unknown volume type
0053 GS/OS: parameter out of range
0054 GS/OS: out of memory
0055 P8: volume control block table
full
0056 P8: bad buffer address
0057 GS/OS: duplicate volume name
0058 GS/OS: not a block device
0059 GS/OS: file level out of range
005A GS/OS: bad bitmap address
(block # too large/ damaged
disk)
005B GS/OS: invalid pathnames for
ChangePath
005C GS/OS: not an executable file
005D GS/OS: Operating system/file
system not available
005F GS/OS: too many applications
on stack/ stack overflow
0060 GS/OS: data unavailable
0061 GS/OS: end of directory
0062 GS/OS: invalid FST call class
0063 GS/OS: file doesn't have a
resource fork
0064 GS/OS: invalid FST ID
0065 GS/OS: invalid FST operation
0066 GS/OS: FST Caution- weird
result
0067 GS/OS: device Name error/
internal error
0068 GS/OS: device List full
0069 GS/OS: supervisor List full
006A GS/OS: FST Error (generic)
0070 GS/OS: resource exists, cannot
expand file
0071 GS/OS: cannot Add resource to
this type file
0088 network error
0100 System Failure- cannot mount
sys startup volume
0102 [01] TOOL LOCATOR : 1:1
0103 [01] TOOL LOCATOR: invalid
StartStop record
0104 tool cannot load
0110 specified minimum Version not

	could not allocate memory
0202	emptyErr
0203	notEmptyErr
	lockErr
0206	purgeErr handleErr
	idErr
	attrErr
0200	
0301	[03] MISCELLANEOUS TOOL
	SET: bad input parameter
0302	noDevParamErr
	taskInstlErr
	noSigTaskErr
	queueDmgdErr
	taskNtFdErr
	firmTaskErr
	hbQueueBadErr
	unCnctdDevErr
	idTagNtAvlErr
	mtBuffTooSmall
	invalidTag
	alreadyInQueue
	badTimeVerb
0391	badTimeData
0401	[04] QUICKDRAW II: QD II
0101	already initialized
0402	cannotReset
	notInitialized
	screenReserved
	badRect
	notEqualChunkiness
	rgnAlreadyOpen rgnNotOpen
	rgnScanOverflow
	rgnFull
	polyAlreadyOpen
	polyNotOpen
	polyTooBig
	badTableNum
	badColorNum
0452	badScanLine
	[0.7]
0510	[05] DESK MANAGER: Desk
	Acessory not available
	notSysWindow
0520	deskBadSelector
0/	Fo (1)
0601	[06] EVENT MANAGER: EM
	startup already called
	emResetErr
0603	emNotActErr
0604	emBadEvtCodeErr
0605	emBadBttnNoErr

0201 [02] MEMORY MANAGER:

0606 emQSiz2LrgErr 0607 emNoMemQueueErr 0681 emBadEvtQErr 0682 emBadQHndlErr 0810 [08] SOUND: no DOC or RAM found 0811 docAddrRngErr 0812 noSAppInitErr 0813 invalGenNumErr 0814 synthModeErr 0815 genBusyErr 0817 mstrIRQNotAssgnErr 0818 sndAlreadyStrtErr 08FF unclaimedSntIntErr 0910 [09] APPLE DESKTOP BUS: command not completed 0911 cantSync- "FATAL SYSTEM ERROR 0911" (often: bad ADB Controller) 0982 adbBusy 0983 devNotAtAddr 0984 srqListFull 0B01 [11] INTEGER MATH: bad input parameter 0B02 imIllegalChar 0B03 imOverflow 0B04 imStrOverflow 0C01 [12] TEXT TOOL SET: illegal device type 0C02 badDevNum 0C03 badMode 0C04 unDefHW 0C05 lostDev 0C06 lostFile 0C07 badTitle 0C08 noRoom 0C09 noDevice 0C0B dupFile 0C0C notClosed 0C0D notOpen 0C0E badFormat 0C0F ringBuffOFlo 0C10 writeProtected 0C40 devErr 0E01 [14] WINDOW MANAGER: parm list first word is wrong size 0E02 allocateErr 0E03 taskMaskErr 0F01 [15] MENU MANAGER: menu

started

found

0111 specified message not found 0112 no message numbers available

0113 message name too long

0120 request not accepted

0122 invalid send request

0121 duplicate name

IIGS Error Codes

0F02 menuItemNotFound	1403 leNotActiveErr	EXPANSION: ACE already
0F03 menuNoStruct	1404 leScrapErr	started
0F04 dupMenuID		1D02 aceBadDP
	150A [21] DIALOG MANAGER: bad	1D03 aceNotActive
1001 [16] CONTROL MANAGER:	item type	1D04 aceNoSuchParam
Window Manager not initialized	150B newItemFailed	1D05 aceBadMethod
1002 cmNotInitialized	150C itemNotFound	1D06 aceBadSrc
1003 noCtlInList	150D notModalDialog	1D07 aceBadDest
1004 noCtlError		1D08 aceDataOverlap
1005 notExtendedCtlError	1610 [22] SCRAP MANAGER: scrap	and feel process on the state one
1006 noCtlTargetError	type does not exist	1E01 [30] RESOURCE MANAGER:
1007 notExtendedCtlError	[22]	resource fork used, not empty
1008 canNotBeTargetError	1701 [23] STANDARD FILE OPERA-	1E02 resBadFormat
1009 noSuchIDError	TIONS: bad prompt description	1E03 resNoConverter
100A tooFewParmsError	1702 badOrigNameDesc	1E04 resNoCurFile
100B noCtlToBeTargetError	1704 badReplyNameDesc	1E05 resDupID
100C noFrontWindowError	1705 badReplyPathDesc	1E06 resNotFound
	1706 badCall	1E07 resFileNotFound
1101 [17] LOADER: id not found /		1E08 resBadAppID
segment not found	1901 [25] NOTE SYNTHESIZER: NS	1E09 resNoUniqueID
1102 OMF version error	already initialized	1E0A resIndexRange
1103 idPathnameErr	1902 nsSndNotInit	1E0B resSysIsOpen
1104 idNotLoadFile (often: file	1921 nsNotAvail	1E0C resHasChanged
incompatible with system)	1922 nsBadGenNum	1E0D resDiffConverter
1105 idBusyErr	1923 nsNotInit	1E0E resDiskFull
1107 idFilVersErr	1924 nsGenAlreadyOn	1E0F resInvalidShutDown
1108 idUserIDErr	1925 soundWrongVer	1E10 resNameNotFound
1109 idSequenceErr		1E11 resBadNameVers
110A idBadRecordErr	1A00 [26] NOTE SEQUENCER: no	1E12 resDupStartUp
110B idForeignSegErr	room for MIDI NoteOn	1E13 resInvalidTypeOrID
	1A01 noCommandErr	
1210 [18] QUICKDRAW AUX: pic	1A02 noRoomErr	2000 [32] MIDI: MIDI tool set not
empty	1A03 startedErr	started
1211 badRectSize	1A04 noNoteErr	2001 miPacketErr
1212 destModeError	1A05 noStartErr	2002 miArrayErr
121F bad picture opcode	1A06 instBndsErr	2003 miFullbufErr
1221 badRect	1A07 nsWrongVer	2004 miToolsErr
1222 badMode		2005 miOutOffErr
1230 badGetSysIconInput	1B01 [27] FONT MANAGER: dupli-	2007 miNoBufErr
	cate FM startup call	2008 miDriverErr
1301 [19] PRINT MANAGER: driver	1B02 fmResetErr	2009 miBadFreqErr
not in DRIVERS folder	1B03 fmNotActiveErr	200A miClockErr
1302 portNotOn	1B04 fmFamNotFndErr	200B miConflictErr
1303 noPrintRecord	1B05 fmFontNtFndErr	200C miNoDevErr
1304 badLaserPrep	1B06 fmFontMemErr	2080 miDevNotAvail
1305 badLPFile	1B07 fmSysFontErr	2081 miDevSlotBusy
1306 papConnNotOpen	1B08 fmBadFamNumErr	2082 miDevBusy
1307 papReadWriteErr	1B09 fmBadSizeErr	2083 miDevOverrun
1308 ptrConnFailed	1B0A fmBadNameErr	2084 miDevNoConnect
1309 badLoadParam	1B0B fmMenuErr	2085 miDevReadErr
130A callNotSupported	1B0C fmScaleSizeErr	2086 miDevVersion
1321 startUpAlreadyMade		2087 miDevIntHndlr
	1C02 [28] LIST MANAGER:	
1401 [20] LINE EDIT: LE startup	listRejectEvent	2110 [33] VIDEO OVERLAY: no
already called		Video device
1/02 lePesetErr	1D01 [20] AUDIO COMPRESSION	2111 vdAlreadyStarted

Spring 1996

IIGS Error Codes

2112 vdInvalidSelector 2113 vdInvalidParam 21FF vdUnImplemented

2201 [34] TEXT EDIT: TE already started

2202 teNotStarted

2203 teInvalidHandle

2204 teInvalidDescriptor

2205 teInvalidFlag

2206 teInvalidPCount

2208 teBufferOverflow

2209 teInvalidLine

220B teInvalidParameter

220C teInvalidTextBox2

220D teNeedsTools

2301 [35] MIDI SYNTHESIZER: MS already started

2302 msNotStarted

2303 msNoDPMem

2304 msNoMemBlock

2305 msNoMiscTool

2306 msNoSoundTool

2307 msGenInUse

2308 msBadPortNum

2309 msPortBusy

230A msParamRangeErr

230B msMsgQueueFull

230C msRecBufFull

230D msOutputDisabled

230E msMessageError

230F msOutputBufFull

2310 msDriverNotStarted

2311 msDriverAlreadvSet

2380 msDevNotAvail

2381 msDevSlotBusy

2382 msDevBusy

2383 msDevOverrun

2384 msDevNoConnect

2385 msDevReadErr

2386 msDevVersion

2387 msDevIntHndlr

2601 [38] MEDIA CONTROLLER: MC

unimplemented

2602 mcBadSpeed

2603 mcBadUnitType

2604 mcTimeOutErr

2605 mcNotLoaded

2606 mcBadAudio

2607 mcDevRtnError

2608 mcUnrecStatus

2609 mcBadSelector

260A mcFunnvData

260B mcInvalidPort

260C mcOnlyOnce

260D mcNoResMgr

260E mcItemNotThere

260F mcWasShutDown

2610 mcWasStarted

2611 mcBadChannel

2612 mcInvalidParam

2613 mcCallNotSupported

4201 [66] FINDER: bad input

4202 fErrFailed

4203 fErrCancel

4204 fErrDimmed

4205 fErrBusy

4206 fErrNotPrudent

4207 fErrBadBundle

42FF fErrNotImp

ESOURCE

G5/O5:

Apple IIGS GS/OS Reference (pg. 438-439).

PRODOS 8:

ProDOS Technical Reference Manual (pg. 77-79)

Beneath Apple ProDOS by Worth & Lechner (pg. 6.59-6.61)

SMARTPORT:

Apple IIGS Firmware Reference (pg. 156).

TOOL SETS:

Volumes 1-3 of the Apple IIGS Toolbox Reference set.

A good on-screen listing of errors encountered on the IIGS (plus lots of other toolbox, softswitch, etc. info) is available via Dave Lyon's NiftyList CDA package (\$15, Shareware). Another good on-screen list is Jeff Tarr Jr.'s ErrorCodes CDA v1.7 (\$5, Shareware).

Applesoft, DOS 3.3, ProDOS BASIC. SYSTEM, and ErrorWindow error codes are not listed because errors are reported directly in text messages. For codes and descriptions see...

APPLESOFT:

Basic Programming Reference Manual (pg. 81)

DOS 3.3:

The DOS Manual (pg. 114-115)

Beneath Apple DOS by Worth & Lechner (pg. 8.20)

BASIC.SYSTEM:

Exploring Apple GS/OS and ProDOS 8 by Little (pg. 83-87)

ERRORWINDOW:

Toolbox Reference: Volume 3 (pg. 52.53-52.56)



II ALIVE

Physical Disabilities & the Apple II

by Thomas R. Sicoli, Ed.D.

he Apple IIe and IIGS are excellent machines for adaptation for users with physical disabilities. Many of the initial prototype products that were originally developed for the handicapped were created for these machines. Disability can be conquered easily when it comes to working with the Apple II.

If there is a problem with manual dexterity, Easy Access in GS/OS 6.01 has Stickykeys. Stickykeys creates an "electronic way to hold down" the Shift, Control Open Apple and Option keys. Mouse keys will allow the numeric key pad to be used to move the mouse cursor, and to click the number five key is used. TASH and Don Johnston have keylogic, which mechanically hold down shift and control keys, as well as a keyguard, which fits over the iIe or GS keyboards and has holes above each key to guide impaired fingers to desired keys, while also accommodating mouthstick users. Keyguards also have built in key locks.

For those who cannot use the keyboard but who have some head control, graphic user interface can be achieved on the IIGS using a Headmaster from Prentke Romich. As the head (with the headset attached) is moved, a mouse emulator using ultrasound moves the mouse cursor across the screen. Either dwell time or a plastic tube for puffing or sipping can be used for clicking. Word processing and other applications can be accessed using this device with an on screen keyboard, such as Video Keyboard (included with GS/OS 6.01), while writing with a GS/OS based word processor, such as Beagle Write GS, Appleworks GS or Write Away—all available from Scantron Quality Computers. The Headmaster can also be used for GS/OS pain and drawing applications, such as Beagle Draw and Platinum Paint.

Intellikeys markets a redesignable membrane expanded keyboard called Intellikeys, which plugs directly into the ADB keyboard socket or into a card in the IIe and requires no additional interface. Overlays come with the keyboard for many users, and they are barcoded for easy loading of compatible software. A kit is available for use in designing custom overlays for the keyboard.

When the range of motion of the user is even more limited, the Adaptive

Firmware Card 32e (AFC) for the IIe and the IIGS from Don Johnston, allows many types of adapted access. The card is plugged into a slot, such as 4 or 5, and has an interface box outside the computer. Using the serial port on the interface box, and setups included with the device, the TASH Mini-Keyboard or the Unicorn Expanded Keyboard can be used as the keyboard. The Unicorn Boards by Intellitools can be customized for use depending on the level of the user or on the activity. Scanning or morse code input (using a single switch to operate the computer is plugged into the interface box) is also possible using the AFC. In scanning, a scanning array is imposed at the bottom of the monitor regardless of the application, making the adaptation transparent to the computer. Arrays can be custom designed, and large print and or synthesized speech reinforcement (though the Echo II sythesizer) are available. A mouse emulation scheme is available. A large variety of switches, such as Toggle, Chin, Tongue, Membrane and Sip and Puff, some with mounting goosenecks, are available from Prentke Romich, Don Johnston, TASH, Ablenet and a number of other sources.. There are also several switch assessment kits on the market. Ablenet has a switch mounting system which is more permanent, featuring the locking joints.

Although it is possible to use a standard IIe or GS with all of these applications, a hard drive and a t least 2 MB of RAM and a Zip card are recommended, due to the difficulty of loading and unloading disks for a user with disability.

This article was contributed by Dr. Thomas R. Sicoli, Ed.D. Alfred I. duPont Institute School

Ablenet

10981 Tenth Avenue Minneapolis, MN 55414 800-322-0956

Intellikeys

5221 Central Avenue Suite 205 Richmond, CA 94804 800-899-6687

Don Johnston Inc.

P.O. Box 639 Wauconda, IL 60084 800-999-4660

Prentke Romich Co.

1022 Heyl Road Wooster, OH 44691 800-262-1984

Scantron Quality Computers

P.O. Box 349 St. Clair Shores, MI 48080 800-777-3642 Fax# 810-774-2698

TASH Inc.

Unit 1, 91 Station Street Ajax, Ontario, Canada L1S 3H2 416-686-4129

Running Un-RUNable DOS 3.3 Oldies

by Jeff Blakeney

ave you ever wished that you could move your DOS 3.3 programs onto ProDOS disks? If you could, then you would be able to use 3.5" disks and hard drives to store those golden oldies. Folders make it easier to organize the programs and they might load a good deal faster, too. You would also have a bit of insurance against losing any of those precious programs due to rapidly aging disk media.

As you know, many DOS 3.3 programs can be copied to a ProDOS disk and run with no problem. The user may have to adjust names of text, binary, and other files a program uses, but, often, that's about it. Copy II Plus (versions 7.x through 8.x) and GS/OS with the DOS 3.3 FST installed are two of several systems which can handle the copying with minimal hassle.

Unfortunately, some programs that look like easy ProDOS transfer candidates don't work. Everything copies just fine, but try to RUN them and you get a NO BUFFERS AVAILABLE error message! Suddenly, tried-and-true DOS 3.3 classics have become un-RUNable! When this happened to me, it piqued my curiosity. Actually, it annoyed me, and I pulled out my ProDOS 8 Technical Reference Manual to find out what was happening and how to get around it.

It turns out that ProDOS has a memory protection system of sorts. Certain areas of the lower 48K of memory can be marked as protected and ProDOS will not allow loading into these areas. Of course, DOS 3.3 doesn't know about all this protected memory stuff. It is perfectly willing to allow loads into any RAM it can reach. When ProDOS tries to load a 3.3 program which wants to go into a protected

20

area, ProDOS discovers the intrusion, refuses to allocate the required buffer, and sure enough, there are NO BUFFERS AVAILABLE.

The root of the problem goes back to the early days of Apple II computing. Before Beagle's ProntoDOS and similar upgrades, DOS 3.3 was horrendously slow. To make the wait for a load less vexing, some programmers would save the text screen with the

With Prodos,
you can revive
and archive those
old DOS 3.3
favorites

title/intro information on it at the beginning of the program. This way, when the program was loaded, the title information would be put directly into the text screen so that you could read it while the rest of the program was loading at the same time.

With the advent of the IIe and ProDOS, information, such as the state of the mouse buttons and mouse position, has come to be stored in non-displayed parts of the text screen (i.e. the holes). ProDOS believes this information should not be over-written during a load, hence the protection feature.

What needs to be done is to deprotect the memory that problem programs load into, specifically, the four pages spanning addresses \$0400 through \$07FF used for text screen and lo-res displays. (A standard page is 256 or \$100 bytes of memory. For example, page \$07 includes addresses \$0700-\$07FF.)

ProDOS keeps track of what memory is protected by using a bit map. The System Bit Map has 24 bytes running from \$BF58 to \$BF6F. 24 bytes x 8 bits/byte = 192 (\$C0) bits. There is one bit in the System Bit Map for each page from page \$00 through page \$BF. This covers all memory in the range \$0000-\$BFFF.

If a bit is set (= 1) the corresponding page is protected. For instance, if map byte #0, \$BF58, contains the value \$FF, then all its bits are set, and pages \$00 through \$07 are marked as protected.

ProDOS begins the marking at the high end of each map byte (bit 7). If map byte #0 contains the value \$80 (10000000 in binary), then page \$00 is protected. If the value is \$01 (00000001 in binary), then page \$07 is protected, and so on.

On start up, ProDOS marks pages \$00, \$01, \$04-\$07, and \$BF as being protected:

map byte #0 (\$BF58) = \$CF 1 1 0 0 1 1 1 1 map byte #23 (\$BF6F) = \$01 0 0 0

00001

Since we want to deprotect the Text Screen (pages \$04-\$07), bits 0-3 of byte

\$BF58 must become 0's. At the same time we do not want to change any other protection ProDOS may have set in the byte.

One approach requires just a few machine code instructions typed in

from the monitor at, say, address \$0300:

300: AD 58 BF LDA \$BF58 ; get current protection for pages \$00-\$07 303: 29 F0 AND #\$F0 ; clear bits 0-3 (deprotect pages \$04-\$07) 305: 8D 58 BF STA \$BF58 ; store the new protection for pages \$00-\$07 308: 60 RTS ; return from subroutine

With this routine in memory, a CALL 768 from BASIC will get the job done.

You can accomplish the same result using only AppleSoft BASIC, but the programming is more cumbersome:

100 REM *SUB TO DEPROTECT TEXT PAGE*

110 REM GET CONTENTS OF MAP BYTE #0

120 P = PEEK(48984)

130 REM SAVE EACH BIT IN BO

140 FOR Z = 7 TO 0 STEP - 1

150 B(Z) = INT(P/2^Z) : P = P - B(Z) * 2^Z

160 NEXT Z

170 REM CLEAR BITS 0-3 TO ZERO

180 FOR Z = 0 TO 3 : B(Z) = 0 : NEXT Z

190 REM FIGURE NEW VALUE OF BYTE

200 P = 0

210 FOR Z = 0 TO 7

 $220 P = P + B(Z) * 2 \wedge Z$

230 NEXT Z

240 REM SAVE NEW MAP BYTE #0

250 POKE 48984.P

260 RETURN

This BASIC subroutine reads the value of the map byte, places bits 7-0 into the B() array, clears only the Text Screen protection bits, obtains the new value, and puts it back into the System Bit Map. Not exactly elegant; but, after GOSUB 110, the Text Screen WILL be deprotected!

Should you build one of the above routines into ALL your ProDOS STARTUP's? Probably, not. It's too easy to mess up on setting protection; and, permitting Text Screen area loads is sure to cause problems with some properly written ProDOS programs. I have no idea what might happen if, for example, you should start AppleWorks after deprotecting Text

Screen memory!

Besides safety, there's at least one additional advantage in restricting memory deprotection to ProDOS diskettes on which mainly DOS 3.3 oldies are stored. Because you need not be concerned about special protection situations, deprotect is much simpler. Just use a POKE 48984,192 to modify the bit map. This protects pages \$00 and \$01, and unprotects pages \$02-\$07.

Now that you can deprotect the Text Screen, it will be a snap to write a STARTUP program to launch those problem DOS 3.3 oldies. If you'd rather begin with a tested product, check your favorite ftp sites and download my Selector launcher. Besides letting the user rename, delete, unlock, etc. each program, it also permits zapping Text Screen protection prior to running a selection.

So, go on and give those un-RUNable DOS 3.3 classics another try on ProDOS. You just might discover some old favorites ready to enjoy like they were new again! ■

The Blossom

Subscribe to *The Apple Blossom*

Looking for info about your Apple II? Want to learn how to use your computer more effectively? Just what is an Apple capable of? Look no further, the answers are here!

Each issue of *The Apple Blossom* (published 6 times yearly) contains at least 12 pages of product reviews, interviews, how-to articles, and announcements. Regular columns include "HyperTalking" (programming in HyperTalk), "Talking][" (interviews with notable personalities in the Apple II world), "The Other Side of the Rainbow" (sharing files and peripherals with other platforms),

Announcements, and Product Reviews.

Response to the Apple Blossom has been full of praise from readers throughout the U.S., Canada, and Europe. See for yourself and sign up for your own copy today!

Subscriptions to *The Apple Blossom* are a bargain at only \$12.00 per year for readers in the U.S. and Canada, and \$18.00 for readers overseas. To sign up for this year's issues, send a check or money order (in U.S. funds) to: Steve Cavanaugh, The Apple Blossom, 1117 Maple St., Wilmington, DE 19805.

Spring 1996

21

Letters

Dear II Alive,

Thank God somebody still backs the Apple IIs! I also want to thank you for properly laying out the problem at the feet of the Apple Computer Company. I am a senior citizen who has been an Apple fan since the early 1980's. Like the other readers you quoted, I can heartily say that my enhanced Apple IIe does everything I want it to do.

I am in the process of writing my life history for my immediate family. I was amazed to read in your publication almost the exact words that I had written in my Prologue about the Apple Computer Company.

I would never consider buying a Macintosh after the way the Apple Company has treated their customers. The happiest day of my life was when I heard that John Scully was fired as CEO. Now I see they are still playing leap-frog with their CEO's to see which one stays on the lily pad. Looks as though the whole company may drown and never reach that lily pad.

My theme song this year is "76 Trombones." I just hope my Apple IIe lasts as long as I do!

Dorothy Viets Schell Moscow, Idaho

Dorothy: There are a lot of Apple II people that tend to share those same feelings toward the Apple Computer Company.

I just wanted to say "Thanks for II Alive." It gets lonely when you feel like an abandoned child—thanks to Apple Corp. I'm hoping you will be able to publish more often than you've been able...and who knows—by the year 2000 your release date and issue date will coincide with each other! The Winter '95 issue which I just received in January was fantastic. Even my wife read it and she has never shown an interest in any computer publication. Thanks!

I've owned a IIGS since 1988. I've

22

updated with increased RAM/ROM, hard disk, System 6.0.1, etc. But every since I've owned the machine it crashes (freezes) when I'm making a number of editorial changes in a document or try to run certain games that came with System 6.0.1.

My Question: Is this a power supply problem inherent with the GS? I know of no one else in my area who has a IIGS and ask if they are experiencing this problem. I'm writing now because of your review of the Focus 80 RAM Disk in the Winter 95 issue—the reviewer mentioned the possibility of a crash because of power supply failure. I've about given up using the IIGS because of this problem.

Apple II forever! Robert Blakely Lake Placid, Florida

Robert: The power supply may be the cause of your problem, but it may not be the only one. The easiest way to check is to first check the serial number located on the front side of the supply. It will have a bar code, with a number below it. If the serial number starts with *I, you definitely need a new power supply. You may also test your power supply with a normal multimeter. Set the meter to test DC voltage. Place the black lead in the back of any of the black wires on the power supply connector. The connector should still be connected to your GS. Place the red lead in the back of the blue wire. That should read between -5v and -5.5 v. Move the red lead to the back of the brown wire. That should read -12 to -12.5. The read wire should read +5V to +5.5V. The yellow wire should read between +12V to +12.5V. Finally, move the black lead to the other black wire. You should get very close to the same reading from the yellow wire.

Another cause of your problem may be your memory card. In your letter you did not mention which card you have, but if my guess is correct, you probably have a memory card that uses socketed chips such as the Apple memory card or any of the Applied Engineering memory cards.

The problem with these cards is that they can become victims of a phenomenon called "thermal creep." This is caused by the expansion of the chip as they are heated from the normal operation of your computer. This expansion causes the chips on the card to rise a tiny bit from their sockets. When the computer is turned off, the chips will stay in their new position. Each time you turn the computer on, the chips will rise a little further and eventually lose contact with their sockets.

A solution to this problem is to upgrade to a memory card that uses soldered chips or one that uses simms. Because the chips are soldered they cannot rise and therefore are not likely to be victims of thermal creep. Simms are also soldered and then held in position by a clip. However because there is no soldered connection, you may occasionally need to reseat the simms by removing them and placing them back into their sockets. Therefore, in the Apple II, soldered chips are best. Also, newer cards use less power and produce less heat than the older cards from either Apple or Applied Engineering.

Dear II Alive,

My wife had never really taken an interest in the orphaned computers I'd bring home. She'd be nice enough to tolerate some Laser 2128 with missing keycaps or some Apple IIe with its guts all over the place sitting in the living room. I'd always been a sucker for abandoned stuff—just to see if I could get it to be useful again. I would then run out of space and have to sell the computer for some "bargain basement" price.

Being a business person, my wife had always worked with IBMs. She never understood my infatuation with Apple II's (especially my pride and joy, souped-up Apple IIGS) and all my Apple II friends.

All the "junk" I brought home she tolerated. She complained but never

wanted to take an interest in anything Apple related except an occasional business application or email. Then, one week, my place of work was throwing out a perfectly fine Mac Plus. Of course, I couldn't pass that up, but I wondered (and worried) about bringing it home. I have a IIe in the trunk of my car, a IIc I left at a friend's house, a Laser 128 in the closet. I had just sold a couple Woz GS's, and of course, my loyal and trusty IIGS in the living room. So I was worried that this Mac Plus might be the final straw that broke the camel's back.

I tried to sneak the "Plus" in late at night, but she caught me. Much to my surprise, she wasn't annoyed at all. Instead, her eyes lit up and she said, "That's a nice looking computer". I was aghast. I told her it was free, trying to discourage her eagerness. She then said it was "cute".

She had me set it up in the bedroom and she actually liked the thing. I took the fax modem off the IIGS and hooked it up. She can send faxed with it very fast and receive crystal clear faxes too.

The Mac Plus even seemed to boot up seconds faster than the a IIGS with the Focus 120 card. When she clicked on a document it automatically opened it and it's application too. She was impressed.

No RGB color I told her. I didn't want to tell her we could hook up the IIGS's monitor. I didn't want to tell her that she could get graphical internet with this machine.

I didn't see what attraction she had to this— to this "box." Next to the IIGS, it is an ugly brother, like Danny DeVito next to Arnold in the movie "Twins." This Mac Plus with the little black and white screen, the clumsy keyboard that plugs into the computer with a phone cord and the huge block for a mouse—all seem to make her like it, I guess?

I assume we're keeping it—or at least she is. Can this marriage be saved?

Darren Johnson

Dear II Alive,

Back in the middle ages of 1965, when the Federal government was just really starting to make an entry into computers, I was hired away from Motorola Radio, Chicago, as an Electronic Technician, for employment with the Army and Civil Service as a computer programmer. Apple Computers were not on anybody's minds at that time.

Time went by and various computers were being brought onto the market and purchased by the Army in their attempts to handle their many problems. It was a very free wheeling time and computers were in their infancy.

Apple appeared on the scene in the early 1980's, IIe came along about '82, and I was put on a job involving Distributed Processing with the IBM Mainframe and COBOL, to try to better coordinate the activities of main depots and their subordinate supply depots scattered around the country.

The troubles started when some of the supply depots had already purchased their own IIe's and were not about to get another unit, but we purchased IBM's for our use. My boss informed me that I was expected to learn something about the IIe and to help to see where the loose ends might fit together. We did not have any IIe's at our place but our local Public Library did and they were available for our use. I was to learn all about the IIe and become an "expert" in it.

My wife was starting to feel like a stranger about this time so she took a IIe Word Processing course at the local community college.

To make a long story short, I did learn about it and BASIC programming, and, with the able assistance of your local Techniques division, was able to complete the circuit so that the supply depots could use their IIe's to put data onto the LAN circuit for us to pick up, convert it to IBM orientation, process it to fit our needs, convert the reports back to IIe orientation, and send it back to them to be

printed by their IIe ImageWriters. I was informed that it worked quite well and my boss was well satisfied.

Meanwhile, I was assigned to other jobs utilizing improved IBM technologies and the IIe business was shelved. Time passed and I was eventually retired. Now there are not very many IBM mainframes in private homes so I settled on my past experiences and picked up a IIe from the local User Group. My wife and I bought it together with AppleWorks 3.0 and Quicken for our household enjoyment and financial records and we have progressed from there.

I have a definite affection for my pet "dinosaur" but my wife likes her various games and likes to keep up with the current market so that means that we have also purchased a Macintosh Performa 6110CD but I still use my IIe and expect to continue to do so well into the future. There are still a good many things I can fall back on, to help her out with her "Mac" problems.

Thanks and I will be looking forward to future issues.

Jack R. Chichester Kerrville, TX

Thanks for sharing your story, Jack!

Send your II Alive letters to: II Alive P.O. Box 349 St. Clair Shores, MI 48080

Or you can fax: attention II Alive Editor 1-810-774-2698



APPLE II PERIPHERALS - UPGRADES - NEW APPLE II PRODUCTS COMING! SCHOOL & UNIVERSITY P.O.S ACCEPTED! - SCHOOL QTY. DISCOUNTS AVAILABLE*

RAM CHIPS

Apple //e or][+ 4164/4116.50¢ Expanding your... Apple IIgs Memory Card, Æ GS-RAM, Æ RAMWorks, Super Expander & Compatibles 768K Exp. Set (24 41256).....\$24.00 41256.....\$1.25

Expanding Your GS Juice+, S&S ÆGS RAM + / II , CV Tech or Chinook 4000 41024 (1 Meg)\$2.50 Bank of 8.....\$20.00 Expanding Your Æ GS-RAM Ultra or

RAMPak4 GS 44256 (256x4)\$2.50

Bank of 8\$20.00 Expanding Your OctoRAM, GS Sauce, Q-RAM GS, Pacemark 4 Meg RAM Card 1 Meg SIMM\$24.00

Motherboards/Service Parts

//e or //c MLB	\$49.00
IIgs M/B Exch \$99. RO	DM3\$149.00
//e Kevboard	\$35.00
//e, //c , / IIgs Case	\$10./
\$15.00	

IIgs Battery (ROM 03).....\$8.95

Power Supplies

II+,//e\$35.00 IIgs Exch / No Exch... \$59 / \$69.00 //c Replacement Ext P/S ...\$25.00 //c External Power Supply ...\$29.00

Modems

2400 External	\$19.00
Omron 2400/Fax/MN	
MiniDin 8 cable. (IIgs	/IIc+)\$39.00
14.4 Ext. v.32bis	\$69.00
IIgs PMPFax Compatible	

PERIPHERAL CARDS

Zip GS 7Mhz / 32K Cache.	\$159.00
62256 -20ns ((32K x 8))	\$9.95
Zip Chip 8 Mhz (//e, //c)	\$139.00
Super Serial Card	\$52.00
IW-II 32K Buffer	\$30.00
20 Pin 5.25" Disk Cont	\$39.00
19 Pin 5.25" Disk Cont	\$45.00
][+ 80 Column Card	\$15.00
GrafStar II Graphic Parallel	.\$35.00
Graphic Parallel (Grappler).	\$45.00
Graphic Parallel (Grappler). CMS SCSI Card & Disk	\$39.00
16K Language Card (][+)	\$15.00
NO SLOT CĽOCK	\$23.00
TWGS 32K Cache Upgrade	
10	

Cables & Switch Boxes

METAL, GBBS Sysops. HST/v.32bis hardware hndshk cables! (Specify)\$14.95 DuoDisk Replacement Cable\$19.00
hardware hndshk cables! (Specify)\$14.95
DuoDisk Replacement Cable\$19.00
19 Pin Drive Converter\$7.95
IIgs,e,c to ImageWriter I/II\$7.95 Laser 128 Parallel Cable\$7.95
Laser 128 Parallel Cable\$7.95
//c Serial> Parallel Converter .\$29.00
Fullnet Connector\$14.95
Switch Boxes \$12.95 - \$19.00
ADB Replacement cable\$6.95
SCSI Cable, 25-50 or 50-50\$9.95

Accessories

16 Pin Joystick][+,//e	\$9.95
9 Pin Joystick , Ilgs	\$12.95
Apple IIgs System 6.0.1 & Man	ual\$35.00
ADB Mouse Exch \$39.00 .Refu	ırb\$49.00
Mouse Pad (Static Free)	\$2.95
//e Enhancement Kit	\$29.00
IIgs Internal Fan	\$14.95
-	

Refurbished Printers

ImageWriter I	\$99.00
ImageWriter I (Wide)	\$89.95
ImageWriter II	149.00
IW-I/II Ribbons6 for	\$12.00
IWII Color Ribbon	
Print Heads	
IW-I (Exch Only)	.\$35.00
IW-II	\$59.00
We rebuilt print heads	

Transporter

101 Keyboard for PCT	\$29.00
PCT IBM Keyboard Cable	
3.5" 720K Ad-on Drive	\$49.00
5.25" Transdrive	\$69.00
4464 Zip /PCT Mem. Exp.	\$2. ea
8087-2 (M ath Co.)	\$39.00

APPLE CHIPS & ROMS

Call for Chips Not Listed!	
//e & //c Related	
IOU/MMU 344-0020/0010\$9.00	
ROM 342-0303 or 0304 \$9.00	
ROM 322-0134 or 0135\$7.00	
ROM 342-0133 or 0265\$7.00	
Keyboard ROM 342-0132\$7.00	
HÁL 342-0170\$14.00	
KYBD Encoder AY3600PRO\$9.00	
6502\$3.00	
65C02\$7.00	
//c Specific	
IOU/MMU 344-0021/0011\$9.00	
ROM 344-0272\$7.00	
ROM (3.5" Drive) 344-0033\$19.00	
TMG or GLU\$14.00	
6551\$3.00	
6551\$3.00 IWM 344-0041\$24.00	
Hos Related	
65C816 (Dip)\$19.00	
VGC 344S0046-C (Upgrade).\$24.00	
344-0077-B (ROM 01)\$39.00	
Other IIgs Chips Available	
II+ Related	
ROM Set (C0-F8)\$29.00	
Other II+Chips\$3.00 to \$7.00Call	

SoundMeister!

"....S is for Sound!" Bring out the sound in your IIgs! Alltech Electronics now has the SoundMeister Stereo/Digitizer card. Unleash those hidden sounds in your IIgs today! Includes 2 disks of sounds/music!.......\$69.00 SoundMeister & Speakers.....\$84.95

Bulk Disks

5.25" DSDD Disks 100 for	\$12.00
3.5" DSDD Disks 50 for	\$9.50
3.5" DSHD Disks 50 for	\$9.50
5.25" Disk Sleeves 100 for	\$3.00

619/724-8808

20 Meg Hard Disk \$99.00

Works in the Apple //e or IIgs. 100% Compatible with ProDOS & GS/OS An affordable alternative to network-

20 Meg Internal FOCUS Drive.......\$99.00 Internal Hard Disk

FOCUS

Ask for our Mac & IBM Product Lists

2618 Temple Heights Oceanside, CA 92056 9-5:30 PM Mon.-Fri







School & Govt POs

All other Inquiries: & Tech Support: 619/724-2404 Fax (School PO's, Quotes, Info.):

World Wide Web Http://www.allelec.com



With AllisonTM Digitizing software Instantly 'grab's from any video source. Úpgrades available. Call.

9/724-2404

VisionPlusEnhanced IIgs \$149.00

Apple FDHD Ext. \$199

Disk Drives

5.25" Generic Full Height (Refurb)	59.00
5.25" Generic Full Height w/19 Pin\$	669.00
5.25" Apple Disk II (Refurb) add \$10.00 for a	bove.
Apple DuoDisk 5.25" Exch\$1	29.00
Apple DuoDisk 5.25" (Refurb)\$1	59.00
Apple Disk //c Assy Exch\$75.00\$	
AppleDisk 3.5" (Refurb)\$1	65.00
Apple FDHD External (1.44) (NEW)\$1	99.00
AppleDisk 5.25" (Refurb)\$1	65.00
Apple 3.5" 800K Drive Service Exchange:	
UniDisk, AppleDisk(Platinum), Mac\$	85.00

SEQUENTIAL SYSTEMS

O:Talk LTO (AppleTalk & 32K for IW-II)....\$69.00 RAM //c with 1024K (//c or //c+).....\$119.00 bit Mouse card \$49.00with mouse.....\$65.00 SuperCOMM \$54.00.....SuperCOMM /c.\$45.00 RAM //c w/1024K Installed.....\$119.00

RAM Cards

Apple //e, //c & Ilgs RAM Card Available ..Call Extended 80 Column Card......\$19.00

Monitors

IIGS Compatible RGB Monitor\$129.00
AppleColor RGB, IIGS (Refurb)\$169.00
IIgs Compatible RGB Monitor & Cable\$129.00
Apple Monitor][, /// (Refurb)\$49.00/.\$35.00
Apple Monitor //c (Refurb)\$59.00
Apple Color 100 RGB\$109 /
\$149.00
Apple Color Composite (Refurb) .\$159 /\$199.00
//c RGB Monitor (CGA Conversion)\$129.00
//c RGB Converter Box (Uses CGA)\$39.00
//c RGB Converter, Video 7, DB15\$39.00
Composite Green (Refurb)\$29.00



DiscOUEST..... \$79.00

DiscQuest: CD ROM for your IIgs! Sequential Systems DiscPassage CD ROM Software

DiscQuest (Incl. Family Doctor)......\$ 79.00 DiscQuest & 2x CD (Refurb).....\$ 129.00 DiscOuest, 2x CD & RAMFast\$ 269.00 Goldstar 2x SCSI CD ROM for Ramfast\$69.00

Hard Disks & Acessories

CMS SCSI Card w/3-1-90 ROM & Disc	\$39.00
AEC FOCUS Hard Disk 20 Meg	\$99.00
Cables & Cases	
25/25, 25/50 or 50/50 SCSI Cable	\$9.95
SCSI Single Ended 50 pin terminator	\$3.95
SCSI Passthrough 50 pin terminator	\$5.95
SCSI Case & P/S for 3.5" or 5.25" HH.	\$39.00

CA Residents please add 7.75% Sales Tax • COD Orders, Cash/Certified Funds Only • Minimum Shipping & Handling Charge \$6.50 • Some products are refurbished products and carry a 120 day warranty. • New products are covered by a one year warranty. • NO Returns without an RMA number, please call before shipping anything back to us. • A 20% Restocking Fee is applied to all ruturns due to incompatibility or unneeded product or Products purchased in error. Please be sure what computer you have before placing an order. • Educational P.O.s Accepted, Others on AOC only. • Prices and availability subject to change at any time without any notification whatsoever. *Discounts on certain merchandise only and min. Qty Applies.